World Map of Exhibition Venues



Report prepared by





Thank You



We would like to thank the following supporting partners, who helped collecting the data for this edition and previous instances:



BEELA VE	BEIA (New Zealand)		
BDO	BDO (Portugal)		
	BSG (UFI/BSG Asia-Pacific report)		
	Bureau de Convenciones de Guatemala (Guatemala)		
caem (RESERVENCE) acge versioner*	CAEM (Canada)		
CENTREX	CENTREX (Central Europe)		
CLC) VECTA	CLC VECTA (The Netherlands)		
expo > < event Live communication verband schweiz	EXPO EVENT (Switzerland)		
fairlink	FAIRLINK (Scandinavia)		
febelux.com association for the live communication industry	FEBELUX (Belgium/Luxemburg)		
😽 VisitMalta	Malta Tourism Authority (Malta)		
Media Audit Finland	MediaAudit (Finland)		
Polska Izba Przemysłu Targowego	PCEI (Poland)		

visit QATAR	Qatar Tourism (Qatar)
RUSSIAN UNION OF EXHIBITIONS AND FAIRS	RUEF (Russian Federation)
Of and party of a well is a bold in larger than the second of the second	SCEGA (Saudi Arabia)
REA THE AND SERBIA CONVENTION BUREAU	Serbia Convention Bureau (Serbia)
Slovenian Convention Bureau	Slovenia Convention Bureau (Slovenia)
TIFYD TURKISH FAIR ORGANIZERS ASSOCIATION	TFYD (Turkey)
TSNN Trade Show Network	TSNN (USA)
UBRAFE Unilo Brasileira dos Promotores de Feiras	UBRAFE (Brazil)
	UNIMEV (France)
Visit 🏪 Norway	Visit Norway (Norway)

UFI Research: An Overview





Analysing the global exhibition industry with global comparisons.

Global Barometer – Bi-annual report on industry developments.

World Map of Venues – Report on trends in venue space and project developments globally.

Economic Impact Study – Report on the value of exhibitions globally and regionally.

United Nations Sustainable Development Goals – Report on the economic, social & environmental impacts of a number of exhibition industry projects. Regional (CREPORTS

Regular market overviews on UFI's chapter regions.

Euro Fair Statistics – Annual list of certified data for Europe by country.

The Trade Fair Industry in Asia – Annual analysis of market developments for Asia/ Pacific by country.

The Exhibition Industry in MEA – Overview of the exhibition market in the MEA region.

The Exhibition Industry in Latin America

– The first comprehensive overview by UFI of the exhibition industry Latin America.

Topical Reports



Focused reports on challenges and developments within the exhibition industry.

Global Visitor Insights & Global Exhibitor Insights – Data driven research reports on visitor feedback and exhibitor expectations.

Best Practices Compendiums – Case studies of successful industry developments.

Special Industry Topics – A wide ranging selection of bespoke reports into specific industry topics.

The Global Association of the Exhibition Industry UFI Research is available at www.ufi.org/research

Contents



Introduction	page 5
Main results	pages 6 - 13
Global results Regional results Size segmentation Top venues and countries/regions	
Conclusion	page 14
Appendices	
Regional profiles Country profiles (for all countries/regions with more than 300,000 sqm of total in jwc - the company	indoor exhibition space) pages 15 - 19 pages 20 - 40 page 41

Introduction



Venue capacity is an important element for the exhibition industry and the resulting economic development it generates. With the "World Map of Exhibition Venues", UFI regularly produces a global census of all exhibition venues with a minimum of 5,000 sqm of gross indoor exhibition space.

Venue definition (for the purpose of this survey): any public assembly premises with a minimum of 5,000 square meters (sqm) of indoor exhibition space that hold various types of exhibitions, trade fairs or consumer/public shows on a regular basis. The premises may be purpose-built exhibition centre space or other premises including exhibition space (e.g. hotels, arenas, sport venues, and amusement fair grounds).

Exhibition Space definition: the amount of gross exhibition space in the venue regularly marketed and rented/licensed/used for exhibitions, trade fairs or consumer/public shows.

"Top" in the context of this report is considered as the largest venues (or the countries/regions with the most exhibition space) and bears no relation to the quality of that space.

The data collection was conducted though several channels including the supporting partners and companies mentioned on the previous page and also direct information from venues. Important remark: This new version of the report includes significant updates for several key markets compared to the previous edition, eg. for China, India, the United States and several countries in South America.

The results are considered reliable and have been researched with due diligence. They cannot however be considered as fully accurate or complete and UFI or jwc cannot be held responsible for errors or any consequences arising from the use of this information.

For instance, the data for several countries currently facing specific circumstances (eg. Iran, Iraq, Russia, Ukraine, Syria, Yemen, Sudan) could only be updated with great difficulty or not at all, and will need to be treated with careful reflection.

In line with UFI's mission to provide vital data to the entire industry, this report is freely available at www.ufi.org/research. It is also available at www.jwc.eu.com.

For any information on this report or other UFI's Research activities, please contact research@ufi.org or get in touch with jwc at info@jwc.eu.com.



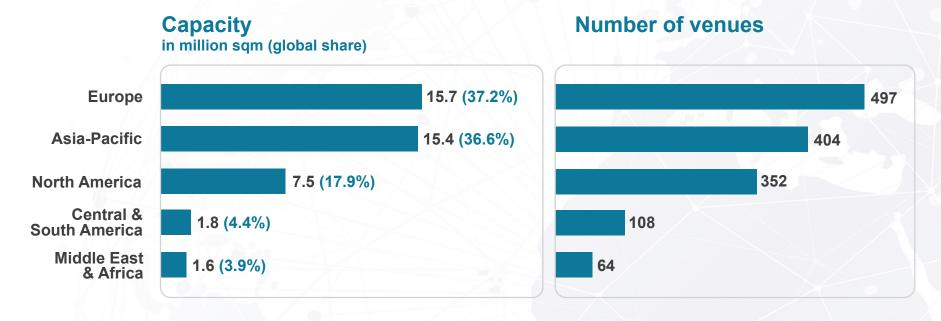
The total indoor exhibition space worldwide reaches 42.1 million sqm for the year 2023 and 1,425 venues were identified.





Europe is home to the most exhibition space globally (15.7 million sqm), closely followed by Asia-Pacific (15.4 million sqm). Regarding the number of venues, Europe also is home to the highest number of venues (497), followed by Asia-Pacific (404) and North America (352) respectively.

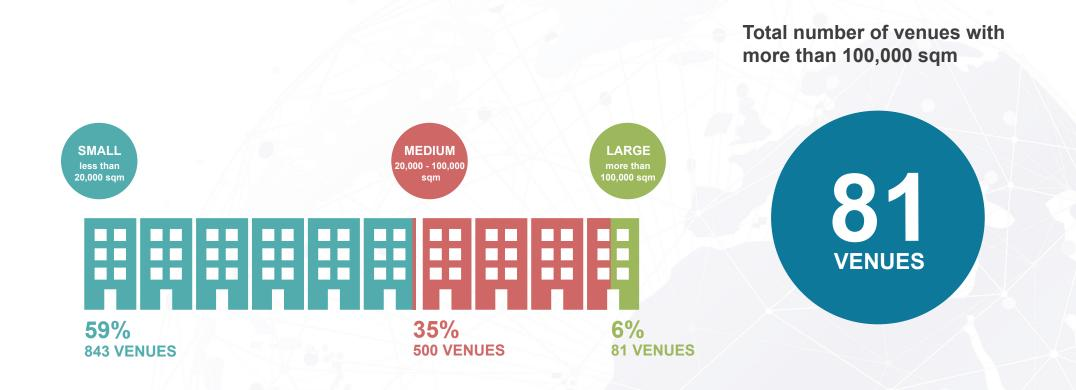
Venues and indoor exhibition space



UFI/jwc World Map of Exhibition Venues 2023 - Gross indoor exhibition space, venues over 5,000 sqm



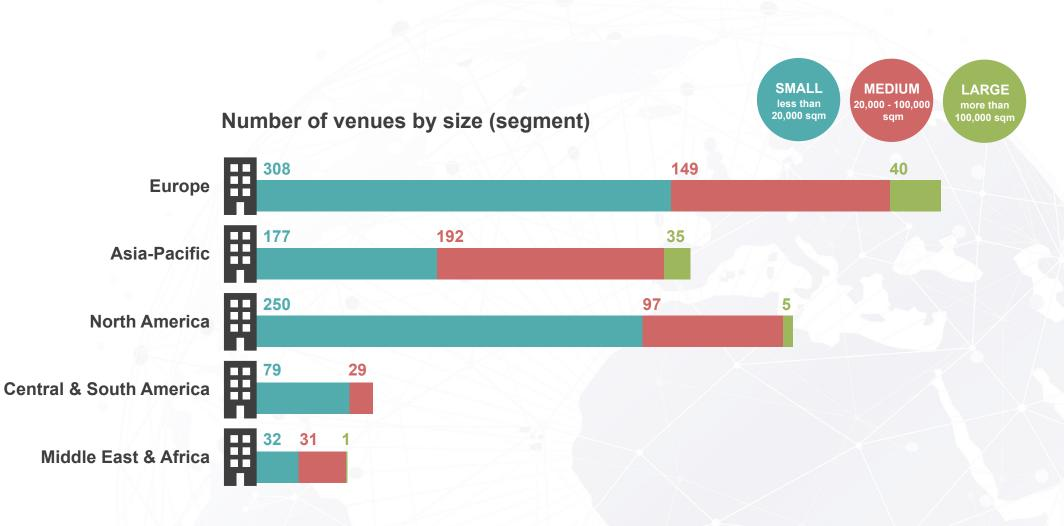
Globally, 59% of the venues have an indoor capacity between 5,000 and 20,000 sqm. One third (35%) of all venues globally belong to the medium-size segment, offering between 20,000 and 100,000 sqm. 81 venues have more than 100,000 sqm.



UFI/jwc World Map of Exhibition Venues 2023 - Gross indoor exhibition space, venues over 5,000 sqm



Europe is still home to most of the large venues.




UFI/jwc World Map of Exhibition Venues 2023 - Gross indoor exhibition space, venues over 5,000 sqm



The average size of Asia-Pacific venues is bigger than in any other region.

Average size of venue per region



UFI/jwc World Map of Exhibition Venues 2023 - Gross indoor exhibition space, venues over 5,000 sqm This document and the information it contains may not be copied, reproduced or redistributed in full or in part by any organisation without the express written permission of UFI/jwc - © UFI/jwc 2023

Top venues <u>Venues with a minimum of 100,000 sqm of indoor exhibition space</u>



Europe Middle East - Africa Asia-Pacific

Americas

National Exhibition and Convention Centre (Shanghai) (NECC)ShanghaiChina470,000Messe Hannover (Deutsche Messe)HannoverGermany392,453Messe FrankfurtFrankfurt/MainGermany372,073Flera Milano (Rho Pero)MilanoItaly345,000Kunming Dianchi Convention & Exhibition Center (DCEC)KunmingChina300,000KoelnmesseCologneGermany282,000Messe DuesseldorfDuesseldorfGermany282,000Mecomick PlaceChicagoUSA241,948Las Vegas Convention CenterLas VegasUSA232,927Paris Nord VillepinteParisFrance230,000Foria ValenciaZ30,000China230,000Foria ValenciaNoscowRussia (European part)215,960Orcous ExpoMoscowRussia (European part)215,960Porte do VersallesParisFrance212,945Western China International Expo CityChengdiuChina200,000Fria de Barcelona - Gran ViaBarcelonaSpain200,000National Convention and Exhibition Center (Sine)ShanghaiChina200,000National Convention and Expo CityChengdiuChina200,000National Convention and Exhibition Center (Sine)Shanghai200,000National Convention and Exhibition Center (Sine)Spain200,000National Convention and Exhibition Center (XIECC)KiamenGermany200,000National Convention CenterChina <th></th> <th>China Import & Export Fair Complex (Pazhou Complex)</th> <th>Guangzhou</th> <th>China</th> <th>504,000</th>		China Import & Export Fair Complex (Pazhou Complex)	Guangzhou	China	504,000
Messe Hannover (Deutsche Messe)Hankfurt/MainGermany332,453Messe FrankfurtFrankfurt (MainGermany372,073Fiera Milano (Rho Pero)KumingChina300,000Kunning Dlanchi Convention & Exhibition Center (DCEC)KumingChina300,000Messe DuesseldorfGermany285,000Messe DuesseldorfDuesseldorfGermany282,727Paris Nord VillepinteParisFrance250,000McCornick PlaceChicagoUSA241,548Las Vegas Convention CenterLas VegasUSA232,827China Kitchen Capital International Convention and Exhibition CenterBinzhouChina230,000Porta de VersallesParisFrance221,960Porte de VersallesParisFrance212,545Western China International Expo CityChongqiuChina200,000Fira de Barcelona - Gran ViaBarcelonaSpain203,106Chongqing International Expo Center (SNIEC)ShanghaiChina200,000National Convention and Exhibition Center (Tianjin)TianjinChina200,000National Convention and Exhibition Center (Tianjin)TianjinChina200,000National Convention and Exhibition Center (Tianjin)TianjinChina200,000National Convention and Exhibition Center (Tianjin)TianjinChina200,000NuembergGermany180,000180,000180,000180,000NuembergGermany180,000180,0001		National Exhibition and Convention Center (Shanghai) (NECC)	Shanghai	China	470,000
Messe FrankfurtFrankfurt/MainGermany372,073Firar Milano (Rho Pero)MilanoItaly345,000Kunming Inachi Convention & Exhibition Center (DCEC)Kunming China300,000KoelmesseCologneGermany285,000Messe DuesseldorfGermany285,000Messe DuesseldorfGermany262,727Paris Nord VillepinteParisFrance250,000McCormick PlaceChicagoUSA241,548Las Vegas Convention CenterLas Vegas USA232,257China Kitchen Capital International Convention and Exhibition CenterBinzhouChina230,000Foria ValenciaValenciaSpain223,090Ortous ExpoMoscowRussia (European pari)215,560Porte de VersaillesParisFrance212,545Western China International Expo CentreChongdingChina200,000Shanghai New International Expo Centre (SNIEC)ShanghaiChina200,000National Convention and Exhibition Center (Tianjin)TianjinChina200,000National Convention and Exhibition Center (SNIEC)ShanghaiChina200,000National Convention CenterBolognaItaly200,000National Convention CenterMadridSpain200,000National Convention CenterMadridSpain200,000National Convention CenterMadridSpain200,000National Convention CenterMadridSpain200,000National Convention		Shenzhen World Exhibition & Convention Centre	Shenzhen	China	400,000
Fiera Milano (Rho Pero)MilanoItaly345,000Kunming Dianchi Convention & Exhibition Center (DCEC)KunmingChina300,000Messe DuesseldorfDuesseldorfGermany285,000Messe DuesseldorfDuesseldorfGermany285,000McCormick PlaceDuesseldorfGermany285,000McCormick PlaceChicagoUSA241,548Las VegasUSA232,257China (S0,000)Crous ExpoColoradeSpain223,000Forta ValenciaSpain223,000223,000Forta ValenciaSpain223,000223,000FraceValenciaSpain223,000Fra de VersaillesParisFrace212,545Western China International Expo CityChongdingChina200,000Fra de Barcelona - Gran ViaBarcelona - Spain203,106Chongging International Expo Center (SNEC)ShanghaiChina200,000National Convention and Exhibition Center (Tianjin)TianjinChina200,000National Convention and Exhibition Center (Tianjin)TianjinChina200,000National Convention CenterOrlandoUSA190,930DiognafiareOrlandoUSA190,930BolognafiareOrlandoUSA190,930Prace Cistrimingham)BarrinGermany190,000Nuernberg MesseMacincherMadridSpain200,000Nuernberg Ofference & Exhibition Center (XICEC)XiamanChina150,0		Messe Hannover (Deutsche Messe)	Hannover	Germany	392,453
Kunning Dianchi Convention & Exhibition Center (DCEC)KunningChina300,000KoeinmesseCologneGermany285,000Messe DuesseldorfDuesseldorfGermany285,000McCormick PlaceParisFrance250,000Las VegasUSA221,257China Kitchen Capital International Convention and Exhibition CenterBinzhouChina230,000Feria ValenciaSpain223,090223,090Crocus ExpoMoscowRussia (European part)215,960Porte de VersaillesParisFrance212,545Western China International Expo CityChina205,000Fira de Barcelona - Gran ViaBarcelonaSpain203,000Onogqing International Expo CenterChongqingChina200,000ShanghaiNuenchenGermany200,000National Convention and Exhibition Center (Tianjin)TianjinChina200,000Neue Messe MuenchenBolognaItaly200,000Neue Messe BuenchenBolognaItaly200,000National Convention CenterBolognaItaly200,000Feria de Madrid / IFEMAMadridSpain200,000Orange County Convention CenterNuencherBerlinGermany180,000Investimenti Sp.A. / Fiera di RomaNuencherRomany180,000Investimenti Sp.A. / Fiera di RomaNuencherRomany180,000Investimenti Sp.A. / Fiera di RomaNuencherGermany180,000Investime		Messe Frankfurt	Frankfurt/Main	Germany	372,073
KoeinmesseCologneGermany285,000Messe DuesseldorfGermany262,727Paris Nord VillepinteParisFrance250,000McCormick PlaceChicagoUSA241,548Las Vegas Convention CenterLas VegasUSA232,257China Kitchen Capital International Convention and Exhibition CenterBinzhouChina230,000Foria ValenciaSpain223,090223,090Crocus ExpoMoscowRussia (European part)215,960Porte de VersaillesParisFrance212,545Western China International Expo CityChongdiuChina200,000Fira de Barcelona - Gran ViaChongdiugChina200,000Chongqing International Expo Center (NIEC)ShanghaiChina200,000National Convention and Exhibition Center (Tianjin)TianjinChina200,000Neue Messe MuenchenBolognaItaly200,000Neue Messe MuenchenBolognaItaly200,000Neue Messe MuenchenBerlinGermany190,000Neurnberg MesseNuernbergGermany190,000Nuernberg MesseNuernbergGermany180,000Investimenti S.p.A. / Fiera di RomaXiamen International Expo Center (XICEC)XiamenChina150,000Nuernberg MesseNuernbergGermany180,000180,000Investimenti S.p.A. / Fiera di RomaXiamen China150,000Nuernberg MesseNuernbergGermany180,000 <td< td=""><td></td><td>Fiera Milano (Rho Pero)</td><td>Milano</td><td>Italy</td><td>345,000</td></td<>		Fiera Milano (Rho Pero)	Milano	Italy	345,000
Messe DuesseldorfDuesseldorfGermany262,727Paris Nord VillepinteParisFrance250,000McCornick PlaceChicagoUSA232,257China Kitchen Capital International Convention and Exhibition CenterBinzhouChina230,000Foria ValenciaSpain223,927Ortica Kitchen Capital International Convention and Exhibition CenterBinzhouChina230,000Foria ValenciaSpain223,920223,920Crocus ExpoMoscowRussia (European part)215,960Porte de VersaillesParisFrance212,545Western China International Expo CityChengduChina200,000Fira de Barcelona - Gran ViaBarcelonaSpain200,000Shanghai New International Expo CenterChongqing International Expo Center (SNIEC)ShanghaiChina200,000Natue Messe MuenchenMuenchenGermany200,000BolognaFiereBolognaItaly200,000Porta de Madrid / IFEMAOrange County Convention CenterValenchen189,936Caunty Convention CenterOrlandoUSA199,936Expo Center City (Messe Berlin)BirminghamUnited Kingdom182,000Nuernberg MesseNuernbergGermany180,000Ivestimenti S.p.A. / Fiera di RomaKauenbergVerona141,91Nalamen International Expo CenterValona140,000155,000Nuernberg MesseNuernbergGermany180,000Ivestimenti S.p.A.		Kunming Dianchi Convention & Exhibition Center (DCEC)	Kunming	China	300,000
ParisParisFrance250,000McCormick PlaceChicagoUSA241,548Las VegasUSA232,257China Kitchen Capital International Convention and Exhibition CenterBinzhouChina230,000Feria ValenciaSpain223,090Crocus ExpoMoscowRussia (European part)215,960Porte de VersaillesParisFrance212,545Western China International Expo CityChengduChina200,000Shanghai International Expo CenterChongqingChina200,000Chongqing International Expo Center (SNIEC)ShanghaiChina200,000National Convention and Exhibition Center (Tianjin)TianjinChina200,000Neu Messe MuenchenGermany200,000200,000BolognaFiereBolognaItaly200,000Paria de Madrid / IFEMAMadridSpain200,000Orange County Convention CenterMadridSpain200,000Investmenti S.p.A. / Fiera di RomaNuernbergGermany190,903Naming International Expo CenterVICCC)XiamenChina150,000Nuernberg MesseNuernbergGermany180,000180,000Nuernberg MesseRomaItaly167,000180,000Naming International Conference & Exhibition Center (XICEC)XiamenChina150,000Verona FiereVeronaItaly155,000167,000Nanjing International Expo CenterQingdaoChina150,000 <td></td> <td>Koelnmesse</td> <td>Cologne</td> <td>Germany</td> <td>285,000</td>		Koelnmesse	Cologne	Germany	285,000
McCormick PlaceChicagoUSA241,548Las Vegas Convention CenterLas VegasUSA232,257China Kitchen Capital International Convention and Exhibition CenterBinzhouChina230,000Feria ValenciaSpain223,090Crocus ExpoMoscowRussia (European part)215,960Porte de VersaillesParisFrance212,545Western China International Expo CityChengduChina203,000Fira de Barcelona - Gran ViaBarcelonaSpain203,106Chongqing International Expo CenterChongqingChina200,000Shanghai New International Expo Centre (SNIEC)ShanghaiChina200,000Neue Messe MuenchenGermany200,000Neue Messe MuenchenBolognaItaly200,000Porte de VersaillesBolognaItaly200,000Neue Messe MuenchenBerlinGermany200,000Porta de Madrid / IFEMAMadridSpain200,000Orange County Convention CenterOrlandoUSA199,936Expo Center City (Messe Berlin)BerlinGermany199,030The NEC (Birmingham)NuernbergGermany180,000Nanibari Iternational Expo CenterNalingNuernbergGermanyNanipin International Expo CenterNanipingNuernbergGermanyNaniping International Expo CenterNanipingChina150,000Nuernberg MesseNuernbergGermany180,000Naniping International		Messe Duesseldorf	Duesseldorf	Germany	262,727
Las Vegas Convention CenterLas VegasUSA232,257China Kitchen Capital International Convention and Exhibition CenterBinzhouChina230,000Feria ValenciaSpain223,090Crocus ExpoMoscowRussia (European part)215,960Porte de VersaillesParisFrance212,545Western China International Expo CityChengduChina203,000Fira de Barcelona - Gran ViaBarcelonaSpain203,106Chongqing International Expo CenterChongqingChina200,000Shanghai New International Expo Center (SNIEC)ShanghaiChina200,000National Convention and Exhibition Center (Tianjin)TianjinChina200,000Neue Messe MuenchenGermany200,000200,000Feria de Madrid / IFEMAMadridSpain200,000Orange County Convention CenterBolognaItaly200,000Feria de Madrid / IFEMAOrlandoUSA199,936Expo Center City (Messe Berlin)BerlinGermany190,000The NEC (Birmingham)United Kingdom182,000Nuenberg MessesNuembergGermany180,000Nuenberg MesseKingdom155,000Verona FiereVeronaItaly155,000Verona FiereVeronaItaly155,000Nanjing International Expo Center (WIEC)KiamenChina150,000Nanjing International Expo CenterNanjingChina150,000Hongdao International Expo Cen		Paris Nord Villepinte	Paris	France	250,000
China Kitchen Capital International Convention and Exhibition CenterBinzhouChina230,000Feria ValenciaSpain223,090Crocus ExpoMoscowRussia (European part)216,960Porte de VersaillesParisFrance212,545Western China International Expo CityChengduChina205,000Fira de Barcelona - Gran ViaBarcelonaSpain203,106Chongqing International Expo CenterChongqingChina200,000Shanghai New International Expo Center (SNIEC)ShanghaiChina200,000National Convention and Exhibition Center (Tianjin)TianjinChina200,000Neue Messe MuenchenGermany200,000BolognaFiereBolognaItaly200,000Foria de Madrid / IFEMAOntandUSA199,936Expo Center City (Messe Berlin)BerlinGermany190,000The NEC (Birmingham)United Kingdom182,000Nuernberg MesseNuernbergGermany180,000Investimenti S.p.A. / Fiera di RomaRomaItaly155,000Nanjing International Expo CenterNanjingChina150,000Verona FiereVeronaItaly155,000Vangdao International Expo CenterNanjingChina150,000Vangdao International Expo CenterNanjingChina150,000Vangdao International Expo CenterNanjingChina150,000Vangdao International Expo CenterNanjingChina150,000		McCormick Place	Chicago	USA	241,548
Feria ValenciaValenciaSpain223,090Crocus ExpoMoscowRussia (European part)215,960Porte de VersaillesParisFrance212,545Western China International Expo CityChengduChina205,000Fira de Barcelona - Gran ViaBarcelonaSpain203,106Chongqing International Expo CentreChongqingChina200,000Shanghai New International Expo Centre (SNIEC)ShanghaiChina200,000National Convention and Exhibition Center (Tianjin)TianjinChina200,000Neue Messe MuenchenGermany200,000BolognaFiereBolognaItaly200,000Peria de Madrid / IFEMAMadridSpain200,000Orange County Convention CenterOrlandoUSA190,936Expo Center City (Messe Berlin)BerlinGermany190,000The NEC (Birmingham)NuernbergGermany180,000Investimenti S.p.A. / Fiera di RomaRomaItaly167,000Xiamen International Conference & Exhibition Center (XICEC)XiamenChina155,000Nanjing International Conference & Exhibition CenterQingdaoChina150,000Nanjing International Expo Center (WIEC)LyonFrance142,935MCH Messe Schweiz (Basel) AGBaselSwitzerland141,000Jiangxi Nanchang Greenland Expo CenterNanjingChina150,000Muhan International Expo CenterNanchangChina140,000Georga World Congr		Las Vegas Convention Center	Las Vegas	USA	232,257
Crocus ExpoMoscowRussia (European part)215,960Porte de VersaillesParisFrance212,545Western China International Expo CityChengduChina205,000Fira de Barcelona - Gran ViaBarcelonaSpain203,106Chongqing International Expo CenterChongqingChina200,000Shanghail New International Expo Center (SNIEC)ShanghaiChina200,000National Convention and Exhibition Center (Tianjin)TianjinChina200,000Neue Messe MuenchenGermany200,000200,000BolognaFiereBolognaItaly200,000Feria de Madrid / IFEMAOrlandoUSA190,936Expo Center City (Messe Berlin)BerlinGermany190,000The NEC (Birmingham)BirminghamUnited Kingdom182,000NuernbergGermany180,000182,000Investimenti S.p.A. / Fiera di RomaRomaItaly167,000Xiamen International Conference & Exhibition Center (XICEC)XiamenChina155,000Varona FiereVaronaItaly155,000Nanjing International Conference & Exhibition CenterNanjingChina150,000Varona FiereVaronaItaly150,000Wuhan International Expo CenterNanjingChina150,000Hongdao International Expo Center (WIEC)WuhanChina150,000Wuhan International Expo Center (WIEC)WuhanChina150,000Hongdao International Expo Center <t< td=""><td></td><td>China Kitchen Capital International Convention and Exhibition Center</td><td>Binzhou</td><td>China</td><td>230,000</td></t<>		China Kitchen Capital International Convention and Exhibition Center	Binzhou	China	230,000
Porte de VersaillesParisFrance212,545Western China International Expo CityChengduChina205,000Fira de Barcelona - Gran ViaBarcelonaSpain203,106Chongging International Expo CenterChongqingChina200,000Shanghai New International Expo Center (SNIEC)ShanghaiChina200,000National Convention and Exhibition Center (Tianjin)TianjinChina200,000Neue Messe MuenchenGermany200,000BolognaFiereBolognaItaly200,000Feria de Madrid / IFEMAMadridSpain200,000Orange County Convention CenterOrlandoUSA199,936Expo Center City (Messe Berlin)BerlinGermany190,000InterNett (Messe Berlin)BirminghamUnited Kingdom182,000Nuernberg MesseNuernbergGermany180,000Investimenti S.p.A. / Fiera di RomaKiamenKiamenChina155,000Verona FiereVaronaItaly167,000Nanjing International Conference & Exhibition Center (XICEC)VaronaItaly155,000Nanjing International Expo Center (WIEC)VeronaItaly155,000Muhan International Expo Center (WIEC)VeronaItaly150,000Hongdao International Expo Center (WIEC)VeronaItaly150,000Muhan International Expo Center (WIEC)VeronaItaly150,000Hongdao International Expo Center (WIEC)VeronaItaly150,000M		Feria Valencia	Valencia	Spain	223,090
Western China International Expo CityChengduChina205,000Fira de Barcelona - Gran ViaBarcelona - Spain203,106Chongqing International Expo CenterChongqingChina200,000Shanghai New International Expo Centre (SNIEC)ShanghaiChina200,000National Convention and Exhibition Center (Tianjin)TianjinChina200,000Neue Messe MuenchenGermany200,000BolognaFiereBolognaItaly200,000Peria de Madrid / IFEMAMadridSpain200,000OrlandoUSA190,936190,936Expo Center City (Messe Berlin)BerlinGermany190,000The NEC (Birmingham)BirminghamUnited Kingdom182,000Nuernberg MesseNuernbergGermany180,000Verona FiereVeronaItaly165,000Nainging International Expo Center (XICEC)XiamenChina150,000Verona FiereVeronaItaly155,000Nuanjing International Expo Center (WIEC)WuhanChina150,000Wuhan International Expo Center (WIEC)WuhanChina150,000Wuhan International Expo Center (WIEC)WuhanChina140,000Georgia World Congress CenterBaselSwitzerland141,000Jiangxi Nanchang Greenland Expo CenterNanchangChina140,000Georgia World Congress CenterNanchangChina140,000Jiangxi Nanchang Greenland Expo CenterNanchangChina140,000 </td <td></td> <td>Crocus Expo</td> <td>Moscow</td> <td>Russia (European part)</td> <td>215,960</td>		Crocus Expo	Moscow	Russia (European part)	215,960
Fira de Barcelona - Gran ViaBarcelonaSpain203,106Chongqing International Expo CenterChongqingChina200,000Shanghai New International Expo Centre (SNIEC)ShanghaiChina200,000National Convention and Exhibition Center (Tianjin)TianjinChina200,000Neue Messe MuenchenGermany200,000BolognaFiereBolognaItaly200,000Feria de Madrid / IFEMAMadridSpain200,000Orange County Convention CenterOrlandoUSA190,936Expo Center City (Messe Berlin)BerlinGermany190,000The NEC (Birmingham)BirminghamUnited Kingdom182,000Nuernberg MesseNuernbergGermany180,000Investimenti S.p.A. / Fiera di RomaKlamenChina155,000Xiamen International Expo CenterNalingChina150,000Verona FiereVeronaItaly155,000Wuhan International Expo CenterQingdaoChina150,000Hongdao International Expo CenterQingdaoChina150,000Hongdao International Expo CenterQingdaoChina150,000Hongdao International Expo Center (WIEC)LyonFrance142,935MCH Messe Schweiz (Basel) AGBaselSwitzerland141,000Jiangxi Nanchang Greenland Expo CenterNanchangChina150,000MUHACT Arena, Exhibition and Convention CenterNanchangChina140,000Georgia World Congress CenterNan		Porte de Versailles	Paris	France	212,545
Chongqing International Expo CenterChongqingChina200,000Shanghai New International Expo Centre (SNIEC)ShanghaiChina200,000National Convention and Exhibition Center (Tianjin)TianjinChina200,000Neue Messe MuenchenGermany200,000BolognaFiereBolognaItaly200,000Feria de Madrid / IFEMAMadridSpain200,000Orange County Convention CenterOrlandoUSA190,936Expo Center City (Messe Berlin)BerlinGermany190,000The NEC (Birmingham)United Kingdom182,000Investimenti S.p.A. / Fiera di RomaNuernbergGermany180,000Xiamen International Expo CenterNuernbergGermany180,000Verona FiereVeronaItaly155,000Verona FiereVaronaItaly155,000Vuaning International Conference & Exhibition CenterQingdaoChina150,000Wuhan International Expo CenterNanjingChina150,000Wuhan International Expo Center (WIEC)WuhanChina150,000EUREXPOLyonFrance142,935MCH Messe Schweiz (Basel) AGBaselSwitzerland141,000Jiangxi Nanchang Greenland Expo CenterAtlantaUSA139,355IMPACT Arena, Exhibition and Convention CenterAtlantaUSA139,355		Western China International Expo City	Chengdu	China	205,000
Shanghai New International Expo Centre (SNIEC)ShanghaiChina200,000National Convention and Exhibition Center (Tianjin)TianjinChina200,000Neue Messe MuenchenGermany200,000BolognaFiereBolognaItaly200,000Feria de Madrid / IFEMAMadridSpain200,000Orrange County Convention CenterOrlandoUSA190,936Expo Center City (Messe Berlin)BerlinGermany190,000The NEC (Birmingham)BirminghamUnited Kingdom182,000Nuernberg MesseNuernbergGermany180,000Investimenti S, p.A. / Fiera di RomaRomaItaly167,000Xiamen International Conference & Exhibition Center (XICEC)XiamenChina155,000Verona FiereVaronaItaly155,000Nughao International Conference & Exhibition CenterQingdaoChina150,000Wuhan International Conference & Exhibition CenterQingdaoChina150,000Wuhan International Expo CenterLyonFrance142,9336Hongdao International Expo Center (WIEC)WuhanChina150,000Wuhan International Expo Center (WIEC)LyonFrance142,9336Jiangxi Nanchang Greenland Expo CenterNanchangChina140,000Jiangxi Nanchang Greenland Expo CenterNanchangChina140,000Georgia World Congress CenterNanchangChina140,000Jiangxi Nanchang Greenland Expo CenterAtlantaUSA139,355 </td <td></td> <td>Fira de Barcelona - Gran Via</td> <td>Barcelona</td> <td>Spain</td> <td>203,106</td>		Fira de Barcelona - Gran Via	Barcelona	Spain	203,106
National Convention and Exhibition Center (Tianjin)TianjinChina200,000Neue Messe MuenchenGermany200,000BolognaFiereBolognaItaly200,000Feria de Madrid / IFEMAMadridSpain200,000Orange County Convention CenterOrlandoUSA190,936Expo Center City (Messe Berlin)BerlinGermany190,000The NEC (Birmingham)BirminghamUnited Kingdom182,000Nuernberg MesseNuernbergGermany180,000Investimenti S.p.A. / Fiera di RomaRomaItaly167,000Xiamen International Conference & Exhibition Center (XICEC)XiamenChina155,000Verona FiereVeronaItaly155,000Nanging International Expo CenterQingdaoChina150,000Hongdao International Conference & Exhibition CenterQingdaoChina150,000Wuhan International Expo Center (WIEC)WuhanChina150,000UREXPOLyonFrance142,935MCH Messe Schweiz (Basel) AGBaselSwitzerland141,000Jiangxi Nanchang Greenland Expo CenterNanchangChina140,000Jiangxi Nanchang Greenland Expo CenterNanchangChina139,355IMPACT Arena, Exhibition and Convention CenterBangkokThailand137,000		Chongqing International Expo Center	Chongqing	China	200,000
National Convention and Exhibition Center (Tianjin)TianjinChina200,000Neue Messe MuenchenGermany200,000BolognaFiereBolognaItaly200,000Feria de Madrid / IFEMAMadridSpain200,000Orange County Convention CenterOrlandoUSA190,936Expo Center City (Messe Berlin)BerlinGermany190,000The NEC (Birmingham)BirminghamUnited Kingdom182,000Nuernberg MesseNuernbergGermany180,000Investimenti S.p.A. / Fiera di RomaRomaItaly167,000Xiamen International Conference & Exhibition Center (XICEC)XiamenChina155,000Verona FiereVeronaItaly155,000Nanging International Expo CenterQingdaoChina150,000Hongdao International Conference & Exhibition CenterQingdaoChina150,000Wuhan International Expo Center (WIEC)WuhanChina150,000Wuhan International Expo Center (WIEC)UyonFrance142,935MCH Messe Schweiz (Basel) AGBaselSwitzerland141,000Jiangxi Nanchang Greenland Expo CenterNanchangChina140,000Jiangxi Nanchang Greenland Expo CenterNanchangChina140,000Jiangxi Nanchang Greenland Expo CenterBaselSwitzerland141,000Jiangxi Nanchang Greenland Expo CenterNanchangChina139,355IMPACT Arena, Exhibition and Convention CenterBangkokThailand137,000 <td></td> <td>Shanghai New International Expo Centre (SNIEC)</td> <td>Shanghai</td> <td>China</td> <td>200,000</td>		Shanghai New International Expo Centre (SNIEC)	Shanghai	China	200,000
BolognaFiereBolognaItaly200,000Feria de Madrid / IFEMAMadridSpain200,000Orange County Convention CenterOrlandoUSA190,936Expo Center City (Messe Berlin)BerlinGermany190,000The NEC (Birningham)BirminghamUnited Kingdom182,000Nuernberg MesseNuernbergGermany180,000Investimenti S.p.A. / Fiera di RomaRomaItaly167,000Xiamen International Conference & Exhibition Center (XICEC)XiamenChina155,000Verona FiereVeronaItaly155,000Nanjing International Expo CenterNanjingChina150,000Hongdao International Expo Center (WIEC)WuhanChina150,000Wuhan International Expo Center (WIEC)UyonFrance142,935Jiangxi Nanchang Greenland Expo CenterNanchangChina142,935Jiangxi Nanchang Greenland Expo CenterNanchangChina141,000Georgia World Congress CenterAtlantaUSA139,355IMPACT Arena, Exhibition and Convention CenterBangkokThailand137,000			Tianjin	China	200,000
Feria de Madrid / IFEMAMadridSpain200,000Orange County Convention CenterOrlandoUSA190,936Expo Center City (Messe Berlin)BerlinGermany190,000The NEC (Birmingham)BirminghamUnited Kingdom182,000Nuernberg MesseNuernbergGermany180,000Investimenti S.p.A. / Fiera di RomaRomaItaly167,000Xiamen International Conference & Exhibition Center (XICEC)XiamenChina155,000Verona FiereVeronaItaly155,000Nanjing International Expo CenterQingdaoChina150,000Hongdao International Conference & Exhibition CenterQingdaoChina150,000Wuhan International Expo Center (WIEC)WuhanChina150,000UREXPOLyonFrance142,935142,935MCH Messe Schweiz (Basel) AGBaselSwitzerland141,000Jiangxi Nanchang Greenland Expo CenterNanchangChina140,000Georgia World Congress CenterAtlantaUSA139,355IMPACT Arena, Exhibition and Convention CenterBangkokThailand137,000		Neue Messe Muenchen	Muenchen	Germany	200,000
Orange County Convention CenterOrlandoUSA190,936Expo Center City (Messe Berlin)BerlinGermany190,000The NEC (Birmingham)BirminghamUnited Kingdom182,000Nuernberg MesseNuernbergGermany180,000Investimenti S.p.A. / Fiera di RomaRomaItaly167,000Xiamen International Conference & Exhibition Center (XICEC)XiamenChina155,000Verona FiereVeronaItaly155,000Nanjing International Expo CenterNanjingChina150,000Hongdao International Conference & Exhibition CenterQingdaoChina150,000Wuhan International Expo Center (WIEC)WuhanChina150,000Wuhan International Expo Center (WIEC)LyonFrance142,935MCH Messe Schweiz (Basel) AGBaselSwitzerland141,000Jiangxi Nanchang Greenland Expo CenterNanchangChina140,000Georgia World Congress CenterAtlantaUSA139,355IMPACT Arena, Exhibition and Convention CenterBangkokThailand137,000		BolognaFiere	Bologna	Italy	200,000
Expo Center City (Messe Berlin)BerlinGermany190,000The NEC (Birmingham)BirminghamUnited Kingdom182,000Nuernberg MesseNuernbergGermany180,000Investimenti S.p.A. / Fiera di RomaRomaItaly167,000Xiamen International Conference & Exhibition Center (XICEC)XiamenChina155,000Verona FiereVeronaItaly155,000Nanjing International Expo CenterNanjingChina150,000Hongdao International Conference & Exhibition CenterQingdaoChina150,000Wuhan International Expo Center (WIEC)WuhanChina150,000EUREXPOLyonFrance142,935MCH Messe Schweiz (Basel) AGBaselSwitzerland141,000Jiangxi Nanchang Greenland Expo CenterNanchangChina140,000Georgia World Congress CenterAtlantaUSA139,355IMPACT Arena, Exhibition and Convention CenterBangkokThailand137,000	6	Feria de Madrid / IFEMA	Madrid	Spain	200,000
The NEC (Birmingham)BirminghamUnited Kingdom182,000Nuernberg MesseNuernbergGermany180,000Investimenti S.p.A. / Fiera di RomaRomaItaly167,000Xiamen International Conference & Exhibition Center (XICEC)XiamenChina155,000Verona FiereVeronaItaly155,000Nanjing International Expo CenterNanjingChina150,000Hongdao International Expo Center (WIEC)WuhanChina150,000EUREXPOLyonFrance142,935MCH Messe Schweiz (Basel) AGBaselSwitzerland141,000Jiangxi Nanchang Greenland Expo CenterNanchangChina140,000Georgia World Congress CenterAtlantaUSA139,355IMPACT Arena, Exhibition and Convention CenterBangkokThailand137,000		Orange County Convention Center	Orlando	USA	190,936
Nuernberg MesseNuernbergGermany180,000Investimenti S.p.A. / Fiera di RomaRomaItaly167,000Xiamen International Conference & Exhibition Center (XICEC)XiamenChina155,000Verona FiereVeronaItaly155,000Nanjing International Expo CenterNanjingChina150,000Hongdao International Expo Center (WIEC)QingdaoChina150,000Wuhan International Expo Center (WIEC)WuhanChina150,000EUREXPOLyonFrance142,935MCH Messe Schweiz (Basel) AGBaselSwitzerland141,000Jiangxi Nanchang Greenland Expo CenterNanchangChina140,000Georgia World Congress CenterAtlantaUSA139,355IMPACT Arena, Exhibition and Convention CenterBangkokThailand137,000		Expo Center City (Messe Berlin)	Berlin	Germany	190,000
Investimenti S.p.A. / Fiera di RomaRomaItaly167,000Xiamen International Conference & Exhibition Center (XICEC)XiamenChina155,000Verona FiereVeronaItaly155,000Nanjing International Expo CenterNanjingChina150,000Hongdao International Conference & Exhibition CenterQingdaoChina150,000Wuhan International Expo Center (WIEC)WuhanChina150,000EUREXPOLyonFrance142,935MCH Messe Schweiz (Basel) AGBaselSwitzerland141,000Jiangxi Nanchang Greenland Expo CenterNanchangChina140,000Georgia World Congress CenterAtlantaUSA139,355IMPACT Arena, Exhibition and Convention CenterBangkokThailand137,000		The NEC (Birmingham)	Birmingham	United Kingdom	182,000
Xiamen International Conference & Exhibition Center (XICEC)XiamenChina155,000Verona FiereVeronaItaly155,000Nanjing International Expo CenterNanjingChina150,000Hongdao International Conference & Exhibition CenterQingdaoChina150,000Wuhan International Expo Center (WIEC)WuhanChina150,000EUREXPOLyonFrance142,935MCH Messe Schweiz (Basel) AGBaselSwitzerland141,000Jiangxi Nanchang Greenland Expo CenterNanchangChina140,000Georgia World Congress CenterAtlantaUSA139,355IMPACT Arena, Exhibition and Convention CenterBangkokThailand137,000		Nuernberg Messe	Nuernberg	Germany	180,000
Verona FiereVeronaItaly155,000Nanjing International Expo CenterNanjingChina150,000Hongdao International Conference & Exhibition CenterQingdaoChina150,000Wuhan International Expo Center (WIEC)WuhanChina150,000EUREXPOLyonFrance142,935MCH Messe Schweiz (Basel) AGBaselSwitzerland141,000Jiangxi Nanchang Greenland Expo CenterNanchangChina140,000Georgia World Congress CenterAtlantaUSA139,355IMPACT Arena, Exhibition and Convention CenterBangkokThailand137,000		Investimenti S.p.A. / Fiera di Roma	Roma	Italy	167,000
Nanjing International Expo CenterNanjingChina150,000Hongdao International Conference & Exhibition CenterQingdaoChina150,000Wuhan International Expo Center (WIEC)WuhanChina150,000EUREXPOLyonFrance142,935MCH Messe Schweiz (Basel) AGBaselSwitzerland141,000Jiangxi Nanchang Greenland Expo CenterNanchangChina140,000Georgia World Congress CenterAtlantaUSA139,355IMPACT Arena, Exhibition and Convention CenterBangkokThailand137,000		Xiamen International Conference & Exhibition Center (XICEC)	Xiamen	China	155,000
Hongdao International Conference & Exhibition CenterQingdaoChina150,000Wuhan International Expo Center (WIEC)WuhanChina150,000EUREXPOLyonFrance142,935MCH Messe Schweiz (Basel) AGBaselSwitzerland141,000Jiangxi Nanchang Greenland Expo CenterNanchangChina140,000Georgia World Congress CenterAtlantaUSA139,355IMPACT Arena, Exhibition and Convention CenterBangkokThailand137,000		Verona Fiere	Verona	Italy	155,000
Wuhan International Expo Center (WIEC)WuhanChina150,000EUREXPOLyonFrance142,935MCH Messe Schweiz (Basel) AGBaselSwitzerland141,000Jiangxi Nanchang Greenland Expo CenterNanchangChina140,000Georgia World Congress CenterAtlantaUSA139,355IMPACT Arena, Exhibition and Convention CenterBangkokThailand137,000		Nanjing International Expo Center	Nanjing	China	150,000
EUREXPOLyonFrance142,935MCH Messe Schweiz (Basel) AGBaselSwitzerland141,000Jiangxi Nanchang Greenland Expo CenterNanchangChina140,000Georgia World Congress CenterAtlantaUSA139,355IMPACT Arena, Exhibition and Convention CenterBangkokThailand137,000		Hongdao International Conference & Exhibition Center	Qingdao	China	150,000
MCH Messe Schweiz (Basel) AGBaselSwitzerland141,000Jiangxi Nanchang Greenland Expo CenterNanchangChina140,000Georgia World Congress CenterAtlantaUSA139,355IMPACT Arena, Exhibition and Convention CenterBangkokThailand137,000		Wuhan International Expo Center (WIEC)	Wuhan	China	150,000
Jiangxi Nanchang Greenland Expo CenterNanchangChina140,000Georgia World Congress CenterAtlantaUSA139,355IMPACT Arena, Exhibition and Convention CenterBangkokThailand137,000		EUREXPO	Lyon	France	142,935
Georgia World Congress CenterAtlantaUSA139,355IMPACT Arena, Exhibition and Convention CenterBangkokThailand137,000		MCH Messe Schweiz (Basel) AG	Basel	Switzerland	141,000
Georgia World Congress CenterAtlantaUSA139,355IMPACT Arena, Exhibition and Convention CenterBangkokThailand137,000		Jiangxi Nanchang Greenland Expo Center	Nanchang	China	140,000
IMPACT Arena, Exhibition and Convention Center Bangkok Thailand 137,000			Atlanta	USA	139,355
Qingdao International Expo Center Qingdao China 134,000		IMPACT Arena, Exhibition and Convention Center	Bangkok	Thailand	137,000
		Qingdao International Expo Center	Qingdao	China	134,000

UFI/jwc World Map of Exhibition Venues 2023 - Gross indoor exhibition space, venues over 5,000 sqm

Top venues Venues with a minimum of 100,000 sqm of indoor exhibition space

GD Modern International Exhibition Center



130,000

Europe **Middle East - Africa Asia-Pacific**

Americas

42	Hefei Binhu International Convention and Exhibition Center	Hefei	China	130,000
43	Ptak Warsaw Expo	Warszawa	Poland	129,199
44	Rimini Fiera - Italian Exhibition Group	Rimini	Italy	129,000
45	Yiwu International Expo Centre	Yiwu	China	126,400
46	Xinjiang International Convention and Exhibition Center	Urumqi	China	122,000
47	Dubai World Trade Centre - DICEC (Dubai International Convention &	Dubai	UAE	122,000
	Exhibition Centre)			
48	Fuzhou Strait International Conference & Exhibition Center	Fuzhou	China	120,000
49	Qingdao Cosmopolitan Exposition	Qingdao	China	120,000
50	Fiere di Parma	Parma	Italy	120,000
51	Tuyap Fair and Congress Center	Istanbul	Turkey	120,000
52	Messe Stuttgart	Stuttgart	Germany	119,800
53	Feria de Zaragoza	Zaragoza	Spain	118,391
54	Fira de Barcelona - Montjuic	Barcelona	Spain	118,011
55	Tokyo Big Sight (Tokyo International Exhibition Center)	Tokyo	Japan	116,540
56	Brussels EXPO	Brussels	Belgium	115,000
57	Changsha International Convention and Exhibition Center	Changsha	China	114,000
58	Veletrhy	Brno	Czech Republic	112,207
59	RAI Amsterdam	Amsterdam	The Netherlands	112,200
60	Leipziger Messe	Leipzig	Germany	111,300
61	ExCeL London	London	United Kingdom	110,411
62	Chengdu New International Convention and Exhibition Centre (Century City)	Chengdu	China	110,000
63	Messe Essen	Essen	Germany	110,000
64	Bharat Mandapam Convention Center (formerly Pragati Maidan)	New Delhi	India	110,000
65	Korea International Exhibition Center (KINTEX)	Goyang	South Korea	108,011
66	Bilbao Exhibition Centre / BEC	Bilbao	Spain	108,000
67	New China International Exhibition Center (NCIEC)	Beijing	China	106,800
68	Hainan International Convention and Exhibition Centre (HICEC)	Haikou	China	106,000
69	Palexpo Geneva	Geneva	Switzerland	106,000
70	Shenyang International Exhibition Center	Shenyang	China	105,600
71	Porto Antico di Genova	Genova	Italy	105,600
72	Shenzhen Convention & Exhibition Center	Shenzhen	China	105,000
73	Expocentre Fairgrounds	Moscow	Russia (European part)	105,000
74	Poznań International Fair	Poznań	Poland	104,139
75	New Orleans Ernest N. Morial Convention Center	New Orleans	USA	102,193
76	Jaarbeurs	Utrecht	The Netherlands	102,000
77	Guangdong Tanzhou International Convention and Exhibition Center	Foshan	China	100,000
78	Suzhou International Expo Center	Suzhou	China	100,000
79	Airshow China Exhibition Center (China International Aviation & Aerospace	Zhuhai	China	100,000
	Exhibition Center)			
80	Singapore Expo Convention and Exhibition Centre	Singapore	Singapore	100,000
81	Istanbul Expo Center (IFM)	Istanbul	Turkey	100,000

Dongguan

China

UFI/jwc World Map of Exhibition Venues 2023 - Gross indoor exhibition space, venues over 5,000 sqm

Top countries/regions Countries/regions with a minimum of 300,000 sqm of indoor exhibition space



21 countries/regions have a total indoor capacity exceeding 300,000 sqm of indoor exhibition space.

The top 5 countries/regions (China, USA, Germany, Italy and France) account for more than 62% of the total world indoor exhibition space.

Americas
Europe
Middle East - Africa
Asia-Pacific

		Total sqm	Number of	% of the
			venues	world
1	China	12,354,706	288	29.3%
2	USA	6,260,874	283	14.9%
3	Germany	3,142,694	51	7.5%
4	Italy	2,430,390	48	5.8%
5	France*	2,066,657	84	4.9%
6	Spain	1,664,387	54	4.0%
7	Brazil	1,055,115	51	2.5%
8	Russia**	999,124	32	2.4%
9	Canada	760,913	32	1.8%
10	Turkey	711,752	27	1.7%
11	The Netherlands	698,396	38	1.7%
12	United Kingdom	604,059	31	1.4%
13	India	584,328	16	1.4%
14	Mexico	520,736	37	1.2%
15	Switzerland	457,000	13	1.1%
16	Japan	446,695	13	1.1%
17	Poland	410,321	15	1.0%
18	Belgium	369,879	15	0.9%
19	Austria	321,092	11	0.8%
20	South Korea	306,759	13	0.7%
21	UAE	301,006	7	0.7%

(*) including overseas territories (**) European + Asian parts

UFI/jwc World Map of Exhibition Venues 2023 - Gross indoor exhibition space, venues over 5,000 sqm

Conclusion



In the second half of 2023, there are 1,425 exhibition venues with a minimum of 5,000 sqm of gross exhibition space around the world and the total global venue space is 42.1 million sqm. The number of large venues offering more than 100,000 sqm of space is 81.

The Asia-Pacific region keeps closing in on Europe for available venue capacity, mainly driven by venue development in China. That being said, Europe retains a narrow lead on available venue capacities with 37.2% just about ahead of the Asia-Pacific region with 36.8%.

UFI World Map of Exhibition Venues Regional profile - Asia-Pacific



COUNTRIES/REGIONS WITH A MINIMUM OF 100,000 SQM OF TOTAL VENUE SPACE

	Country/Region	Total sqm	number of venues	% sqm
1	China	12,354,706	288	80.0%
2	India	584,328	14	3.8%
3	Japan	446,695	13	2.9%
4	South Korea	306,759	13	2.0%
5	Thailand	279,292	9	1.8%
6	Singapore	219,970	4	1.4%
7	Australia	201,027	10	1.3%
8	Taiwan	194,943	10	1.3%
9	Russia (Asian part)	184,918	2	1.2%
10	Hong Kong	149,820	8	1.0%
11	Malaysia	133,355	5	0.9%
12	Indonesia	125,121	7	0.8%

VENUES WITH A MINIMUM OF 100,000 SQM

1	China Import & Export Fair Complex (Pazhou Complex)	Guangzhou	China	504,000
2	National Exhibition and Convention Center (NECC)	Shanghai	China	470,000
3	Shenzhen World Exhibition & Convention Centre	Shenzhen	China	400,000
4	Kunming Dianchi Convention & Exhibition Center (DCEC)	Kunming	China	300,000
5	China Kitchen Capital International Convention and Exhibition Center	Binzhou	China	230,000
6	Western China International Expo City	Chengdu	China	205,000
7	Chongqing International Expo Center	Chongging	China	200,000
8	Shanghai New International Expo Centre (SNIEC)	Shanghai	China	200,000
9	National Convention and Exhibition Center (Tianjin)	Tianjin	China	200,000
10	Xiamen International Conference & Exhibition Center (XICEC)	Xiamen	China	155,000
11	Nanjing International Expo Center	Nanjing	China	150,000
12	Hongdao International Conference & Exhibition Center	Qingdao	China	150,000
13	Wuhan International Expo Center (WIEC)	Wuhan	China	150,000
14	Jiangxi Nanchang Greenland Expo Center	Nanchang	China	140,000
15	IMPACT Arena, Exhibition and Convention Center	Bangkok	Thailand	137,000
16	Qingdao International Expo Center	Qingdao	China	134,000
17	GD Modern International Exhibition Center	Dongguan	China	130,000
18	Hefei Binhu International Convention and Exhibition Center	Hefei	China	130,000
19	Yiwu International Expo Centre	Yiwu	China	126,400
20	Xinjiang International Convention and Exhibition Center	Urumqi	China	122,000
21	Fuzhou Strait International Conference & Exhibition Center	Fuzhou	China	120,000
22	Qingdao Cosmopolitan Exposition	Qingdao	China	120,000
23	Tokyo Big Sight (Tokyo International Exhibition Center)	Tokyo	Japan	116,540
24	Changsha International Convention and Exhibition Center	Changsha	China	114,000
25	Chengdu New International Convention and Exhibition Centre	Chengdu	China	110,000
	(Century City)			
26	Bharat Mandapam Convention Center (Pragati Maidan)	New Delhi	India	110,000
27	Korea International Exhibition Center (KINTEX)	Goyang	South Korea	108,011
28	New China International Exhibition Center (NCIEC)	Beijing	China	106,800
29	Hainan International Convention and Exhibition Centre (HICEC)	Haikou	China	106,000
30	Shenyang International Exhibition Center	Shenyang	China	105,600
31	Shenzhen Convention & Exhibition Center	Shenzhen	China	105,000
32	Guangdong Tanzhou International Convention and Exhibition Center	Foshan	China	100,000
33	Suzhou International Expo Center	Suzhou	China	100,000
34	Airshow China Exhibition Center (China International Aviation	Zhuhai	China	100,000
	& Aerospace Exhibition Center)			
35	Singapore Expo Convention and Exhibition Centre	Singapore	Singapore	100,000

UFI World Map of Exhibition Venues Regional profile - Central & South America



COUNTRIES/REGIONS WITH A MINIMUM OF 50,000 SQM OF TOTAL VENUE SPACE

	Country	Total	number of	%
		sqm	venues	sqm
1	Brazil	1,055,115	51	57%
2	Argentina	163,043	12	9%
3	Peru	107,280	8	6%
4	Colombia	99,950	6	5%
5	Panama	90,764	5	5%
6	Bolivia	89,224	6	5%
7	Chile	61,856	4	3%

VENUES WITH A MINIMUM OF 50,000 SQM

1	São Paulo Expo	São Paulo	Brazil	90,000
2	Pavilhão de Exposições do Parque Anhembi	São Paulo	Brazil	76,225
3	Expo Center Norte	São Paulo	Brazil	75,758
4	Corferias	Bogotá	Colombia	55,000
5	Riocentro	Rio de Janeiro	Brazil	54,296

UFI World Map of Exhibition Venues Regional profile - Europe



392 453

COUNTRIES/REGIONS WITH A MINIMUM OF 300,000 SQM OF TOTAL VENUE SPACE

	Country	Total	number of	%
		sqm	venues	sqm
1	Germany	3,142,694	51	20.05%
2	Italy	2,430,390	48	15.50%
3	France	2,066,657	83	13.18%
4	Spain	1,664,387	54	10.62%
5	Russia (European part)	814,206	22	5.19%
6	Turkey	711,752	38	4.54%
7	The Netherlands	698,396	31	4.45%
8	United Kingsdom	604,059	27	3.85%
9	Switzerland	457,000	15	2.91%
10	Poland	410,321	13	2.62%
11	Belgium	369,879	15	2.36%
12	Austria	321,092	11	2.05%

VENUES WITH A MINIMUM OF 100,000 SQM

Hannover

1	Messe Hannover (Deutsche Messe)
2	Messe Frankfurt
3	Fiera Milano (Rho Pero)
4	Koelnmesse
5	Messe Duesseldorf
6	Paris Nord Villepinte
7	Feria Valencia
8	Crocus Expo
9	Porte de Versailles
10	Fira de Barcelona - Gran Via
11	Neue Messe Muenchen
12	BolognaFiere
13	Feria de Madrid / IFEMA
14	Expo Center City (Messe Berlin)
15	The NEC
16	Nuernberg Messe
17	Investimenti S.p.A. / Fiera di Roma
18	Verona Fiere
19	EUREXPO
20	MCH Messe Schweiz (Basel) AG
21	Ptak Warsaw Expo
22	Rimini Fiera - Italian Exhibition Group
23	Fiere di Parma
24	Tuyap Fair and Congress Center
25	Messe Stuttgart
26	Feria de Zaragoza
27	Fira de Barcelona - Montjuic
28	Brussels EXPO
29	Veletrhy
30	RAI Amsterdam
31	Leipziger Messe
32	ExCeL London
33	Messe Essen
34	Bilbao Exhibition Centre / BEC
35	Palexpo Geneva
36	Porto Antico di Genova
37	Expocentre Fairgrounds
38	Poznań International Fair
39	Jaarbeurs
40	Istanbul Expo Center (IFM)

Hannover	Germany	392,453
Frankfurt/Main	Germany	372,073
Milano	Italy	345,000
Cologne	Germany	285,000
Duesseldorf	Germany	262,727
Paris	France	250,000
Valencia	Spain	223,090
Moscow	Russia (European part)	215,960
Paris	France	212,545
Barcelona	Spain	203,106
Muenchen	Germany	200,000
Bologna	Italy	200,000
Madrid	Spain	200,000
Berlin	Germany	190,000
Birmingham	United Kingdom	182,000
Nuernberg	Germany	180,000
Roma	Italy	167,000
Verona	Italy	155,000
Lyon	France	142,935
Basel	Switzerland	141,000
Warszawa	Poland	129,199
Rimini	Italy	129,000
Parma	Italy	120,000
Istanbul	Turkey	120,000
Stuttgart	Germany	119,800
Zaragoza	Spain	118,391
Barcelona	Spain	118,011
Brussels	Belgium	115,000
Brno	Czech Republic	112,207
Amsterdam	The Netherlands	112,200
Leipzig	Germany	111,300
London	United Kingdom	110,411
Essen	Germany	110,000
Bilbao	Spain	108,000
Geneva	Switzerland	106,000
Genova	Italy	105,600
Moscow	Russia (European part)	105,000
Poznan	Poland	104,139
Utrecht	The Netherlands	102,000
Istanbul	Turkey	100,000

Germany

UFI/jwc World Map of Exhibition Venues 2023 - Gross indoor exhibition space, venues over 5,000 sqm



OUNTRIES/REGIONS WITH A MINIMUM OF 50,000 SQM OF TOTAL VENUE SPACE

	Country	Total sqm	number of venues	% sqm
1	United Arab Emirates	301,006	7	18%
2	Saudi Arabia	191,424	12	12%
3	Iran	175,264	6	11%
4	South Africa	169,616	7	10%
5	Bahrain	95,000	1	6%
6	Qatar	78,535	2	5%
7	Iraq	72,203	3	4%
8	Syria	63,000	1	4%
9	Jordan	59,994	3	4%
10	Algeria	58,750	2	4%

VENUES WITH A MINIMUM OF 50,000 SQM

1	Dubai World Trade Centre - DICEC (Dubai International Convention & Exhibition Centre)	Dubai	UAE	122,000
2	Exhibition World Bahrain	Sakhir	Bahrain	95,000
3	Tehran Permanent Fair Ground / Iran International Exhibitions Co.	Tehran	Iran	87, 26 4
4	ADNEC - Abu Dhabi National Exhibition Centre	Abu Dhabi	UAE	73,000
5	Damascus International Fairgrounds	Damascus	Syria	63,000
6	Palais des Expositions - SAFEX	Alger	Algeria	50,000

UFI World Map of Exhibition Venues

Regional profile - North America



COUNTRIES & REGIONAL MARKET SHARE

	Country	Total	number of	%
		sqm	venues	sqm
1	USA	6,260,874	283	83%
2	Canada	760,913	32	10%
3	Mexico	520,736	37	7%

VENUES WITH A MINIMUM OF 100,000 SQM

1	McCormick Place	Chicago	USA	241,548
2	Las Vegas Convention Center	Las Vegas	USA	232,257
3	Orange County Convention Center	Orlando	USA	190,936
4	Georgia World Congress Center	Atlanta	USA	139,355
5	New Orleans Ernest N. Morial Convention Center	New Orleans	USA	102,193

UFI World Map of Exhibition Venues Country Profile Austria







UFI/jwc World Map of Exhibition Venues 2023 - Gross indoor exhibition space, venues over 5,000 sqm

UFI World Map of Exhibition Venues Country Profile Belgium







UFI/jwc World Map of Exhibition Venues 2023 - Gross indoor exhibition space, venues over 5,000 sqm

UFI World Map of Exhibition Venues Country Profile Brazil







UFI/jwc World Map of Exhibition Venues 2023 - Gross indoor exhibition space, venues over 5,000 sqm

UFI World Map of Exhibition Venues Country Profile Canada

TOTAL VENUE SPACE AVAILABLE





Indoor exhibition space (sqm) **Enercare Centre, Exhibition Place** 92,894 1 Toronto 2 Toronto **Toronto Congress Centre** 92,894 50,906 3 Mississauga **The International Centre** 760,914 sqm 46,447 4 **Olympic Stadium** Montreal 5 Palais des Congrès de Montréal (Convention Centre) 46,347 **Montreal** 6 Vancouver Vancouver Convention Centre 43,340 32 venues 7 Toronto **Metro Toronto Convention Centre** 42,731 8 **Calgary Exhibition and Stampede** Calgary 41,802 **Edmonton Expo Centre** 9 Edmonton 37,250 22,480 10 Vancouver B.C. Place VENUE MARKET SEGMENTATION 1.8% OF GLOBAL VENUE LARGE SPACE AVAILABLE more than 100,000 sqm MEDIUM 20,000 - 100,000 10.1% OF REGIONAL VENUE sqm SPACE AVAILABLE SMALL less than 20,000 sqm

TOP 10 VENUES

UFI/jwc World Map of Exhibition Venues 2023 - Gross indoor exhibition space, venues over 5,000 sqm

UFI World Map of Exhibition Venues Country Profile China



20,000 - 100,000

sqm



Indoor exhibition space (sqm)

504,000

470,000

400,000

300,000

230,000

205,000

200,000

200,000 200,000

155,000

TOTAL VENUE SPACE AVAILABLE **TOP 10 VENUES** Guangzhou China Import & Export Fair Complex (Pazhou Complex) 2 Shanghai National Exhibition and Convention Center (NECC) 3 Shenzhen Shenzhen World Exhibition & Convention Centre 12,354,706 sqm 4 Kunming Kunming Dianchi Convention & Exhibition Center (DCEC) 5 Binzhou China Kitchen Capital International Convention and Exhibition Center 6 Chengdu Western China International Expo City 288 venues Chongqing Chongqing International Expo Center 8 Shanghai Shanghai New International Expo Centre (SNIEC) 9 Tianjin National Convention and Exhibition Center (Tianjin) 10 Xiamen Xiamen International Conference & Exhibition Center (XICEC) VENUE MARKET SEGMENTATION 29.3% OF GLOBAL VENUE LARGE SPACE AVAILABLE more than 100.000 sqm MEDIUM 154

UFI/jwc World Map of Exhibition Venues 2023 - Gross indoor exhibition space, venues over 5,000 sqm

OF REGIONAL VENUE

SPACE AVAILABLE

80%

This document and the information it contains may not be copied, reproduced or redistributed in full or in part by any organisation without the express written permission of UFI/iwc - © UFI/iwc 2023

104

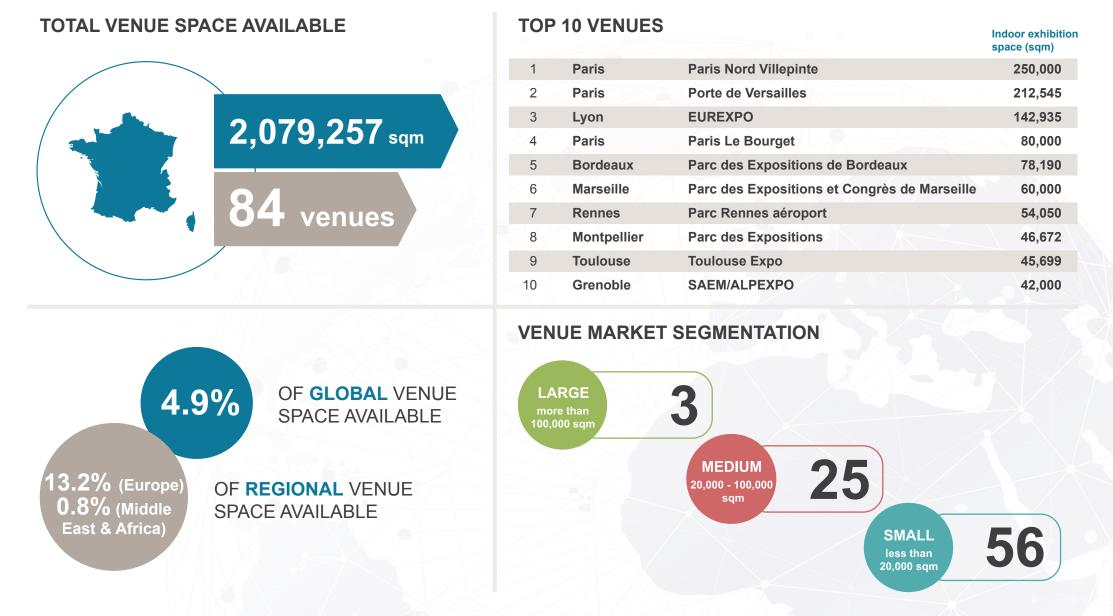
SMALL

less than 20.000 sam

UFI World Map of Exhibition Venues Country Profile France







UFI/jwc World Map of Exhibition Venues 2023 - Gross indoor exhibition space, venues over 5,000 sqm

UFI World Map of Exhibition Venues Country Profile Germany







UFI/jwc World Map of Exhibition Venues 2023 - Gross indoor exhibition space, venues over 5,000 sqm

UFI World Map of Exhibition Venues Country Profile India





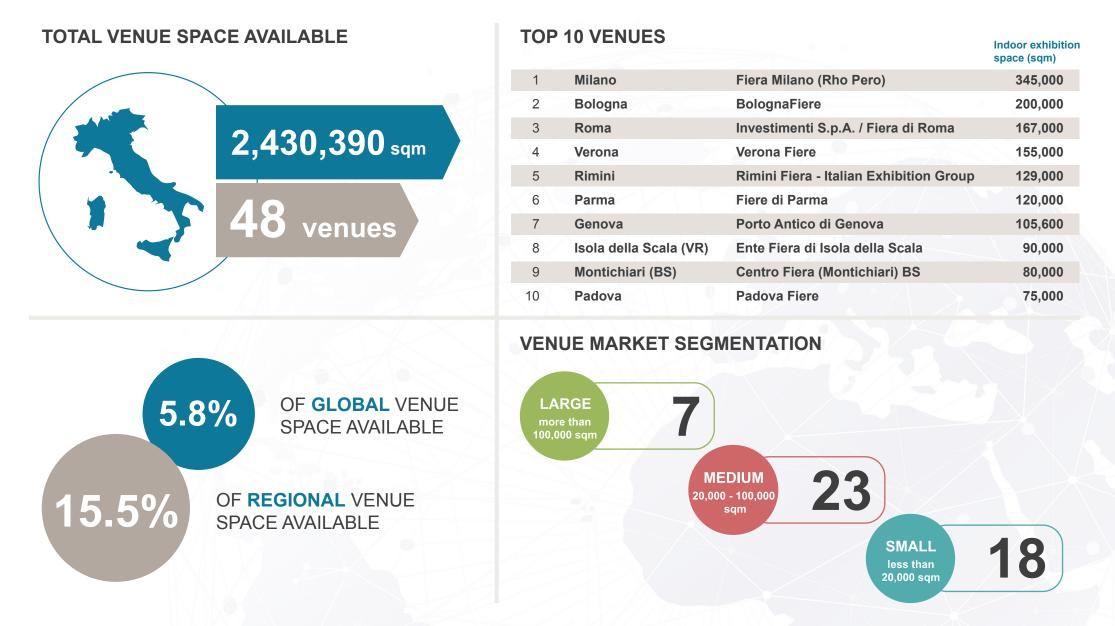
TOTAL VENUE SPACE AVAILABLE **TOP 10 VENUES** Indoor exhibition space (sqm) New Delhi Bharat Mandapam Convention Center (Pragati Maidan) 110,000 2 Bangalore **Bangalore International Exhibition Centre** 77,200 3 Gandhinagar Helipad Exhibition Centre (HEC) 74,235 584,328 sqm 4 New Delhi 64,888 India Expo Centre and Mart 5 55,892 Mumbai **Bombay Exhibition Centre** 6 **New Delhi** YashoBhoomi (India International Convention & Expo Centre - IICC) 54,400 16 venues 7 Mumbai 25,000 **JioWorld Centre** 8 19,760 Jaipur **Jaipur Exhibition & Convention Centre** 9 **Kolkota** 18,153 Biswa Bangla Mela Prangan 10 Coimbatore 17,750 **Codissia Trade Fair Complex** VENUE MARKET SEGMENTATION OF GLOBAL VENUE 1.4% LARGE SPACE AVAILABLE more than 100,000 sqm MEDIUM 20,000 - 100<u>,000</u> OF REGIONAL VENUE 3.8% sqm SPACE AVAILABLE SMALL less than 20,000 sqm

UFI/jwc World Map of Exhibition Venues 2023 - Gross indoor exhibition space, venues over 5,000 sqm

UFI World Map of Exhibition Venues Country Profile Italy







UFI/jwc World Map of Exhibition Venues 2023 - Gross indoor exhibition space, venues over 5,000 sqm

UFI World Map of Exhibition Venues Country Profile Japan







UFI/jwc World Map of Exhibition Venues 2023 - Gross indoor exhibition space, venues over 5,000 sqm

UFI World Map of Exhibition Venues Country Profile Mexico







UFI/jwc World Map of Exhibition Venues 2023 - Gross indoor exhibition space, venues over 5,000 sqm

UFI World Map of Exhibition Venues Country Profile Poland



Indoor exhibition space (sqm)

129,199

104,139

36,000

20,522

16,146

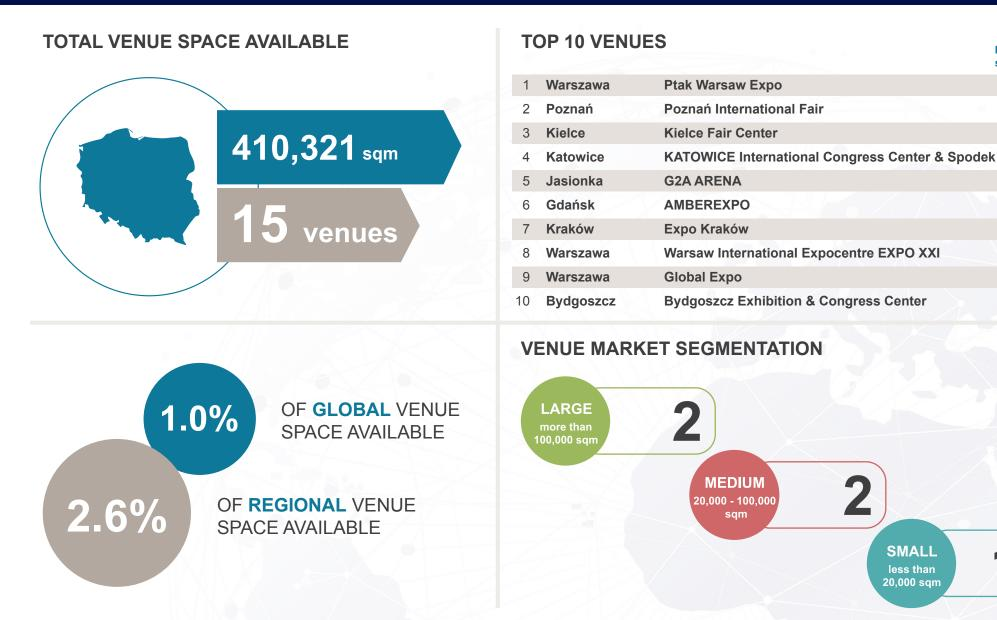
16,103

14,000

13,500

12,144

11,000



UFI/jwc World Map of Exhibition Venues 2023 - Gross indoor exhibition space, venues over 5,000 sqm

UFI World Map of Exhibition Venues Country Profile Russia







UFI/jwc World Map of Exhibition Venues 2023 - Gross indoor exhibition space, venues over 5,000 sqm

UFI World Map of Exhibition Venues Country Profile South Korea



C.	
///)UTI	The Global Association of the Exhibition Industry



UFI/jwc World Map of Exhibition Venues 2023 - Gross indoor exhibition space, venues over 5,000 sqm

UFI World Map of Exhibition Venues Country Profile Spain







UFI/jwc World Map of Exhibition Venues 2023 - Gross indoor exhibition space, venues over 5,000 sqm

UFI World Map of Exhibition Venues Country Profile Switzerland







UFI/jwc World Map of Exhibition Venues 2023 - Gross indoor exhibition space, venues over 5,000 sqm

UFI World Map of Exhibition Venues Country Profile The Netherlands







UFI/jwc World Map of Exhibition Venues 2023 - Gross indoor exhibition space, venues over 5,000 sqm

UFI World Map of Exhibition Venues Country Profile Turkey







UFI/jwc World Map of Exhibition Venues 2023 - Gross indoor exhibition space, venues over 5,000 sqm

UFI World Map of Exhibition Venues Country Profile UAE







UFI/jwc World Map of Exhibition Venues 2023 - Gross indoor exhibition space, venues over 5,000 sqm

UFI World Map of Exhibition Venues Country Profile United Kingdom







UFI/jwc World Map of Exhibition Venues 2023 - Gross indoor exhibition space, venues over 5,000 sqm

UFI World Map of Exhibition Venues Country Profile USA





TOTAL VENUE SPACE AVAILABLE **TOP 10 VENUES** Indoor exhibition space (sqm) 241,548 1 Chicago McCormick Place 2 Las Vegas Las Vegas Convention Center 232,257 3 Orlando **Orange County Convention Center** 190,936 6,260,874 sqm 4 Atlanta 139,355 Georgia World Congress Center 5 **New Orleans** 102,193 New Orleans Ernest N. Morial Convention Center 6 Las Vegas 96,901 Mandalay Bay Resort & Casino 2837 The Venetian Resort Las Vegas (Sands Expo/Venetian/Palazzo) 96,210 venues Las Vegas 8 92,903 Anaheim Anaheim Convention Center 9 **Dallas** 92,903 Kay Bailey Hutchison Convention Center Dallas (KBHCCD) 92,903 10 Columbus **Ohio Expo Center & State Fair** VENUE MARKET SEGMENTATION 14.9% OF GLOBAL VENUE LARGE SPACE AVAILABLE more than 100,000 sqm MEDIUM 20,000 - 100,000 OF REGIONAL VENUE 83% sqm SPACE AVAILABLE SMALL 199 less than 20,000 sqm

UFI/jwc World Map of Exhibition Venues 2023 - Gross indoor exhibition space, venues over 5,000 sqm

jwc – the company

Introduction

Compared to the previous versions of the 'UFI World Map of Venues', this 2023 report was for the first time conducted and produced by jwc GmbH in close cooperation with UFI. The methodology and research approach have remained unchanged, with jwc reassessing global venue capacities and working in close cooperation with existing and new local/regional partners. In the future, jwc will keep researching and creating the 'World Map of Venues' report in cooperaation with UFI. For any comments, feedback or suggestions, please don't hesitate to contact us.

About jwc

Established in 2007 in Cologne, Germany, jwc is the globally leading consulting firm for the trade fair and conference industry, enjoying the highest reputation internationally. jwc is the only boutique consulting firm that covers the entire value chain of the exhibition and conference industry. Our vast experience and deep knowledge of all venue- and event-related topics, from venue planning to strategy development and financial modelling, secures that our clients receive the utmost quality advice for their business.

Our clients are based in the Americas, Europe, the Middle East and Asia and comprise of venue owners and managers, event organizers, governments, service providers, associations and private equity investors.

Our team offers a unique combination of experts with many years of practical experience in the industry and, also, with extensive experience in the consulting business. jwc's Head Office is located in Cologne, Germany, with additional offices in Shenzhen, Hong Kong, Bangkok and Riyadh.

Report prepared by

Julia Donoghue Senior Consultant

 18 years of professional experience, 15 of which in the international events industry



- Marketing management roles with Westfalenhallen Dortmund GmbH (Germany), dmg :: events (Dubai) and IQPC (Dubai)
- extensive experience in the trade show organizing business, conference organizing business and venue management

Email: jdonoghue@jwc.eu.com

Sebastian Witt Senior Consultant



- 5 years of professional experience with jwc, including several large strategy and venue masterplanning projects
- previously 6 years of management roles in the financial service industry

Email: switt@jwc.eu.com



Follow us on LinkedIn: www.linkedin.com/company/jwc-gmbh For more information, please visit: www.jwc.eu.com



UFI Diamond Sponsors





UFI Headquarters /UFI Asia & PacificUFI CoEuropean OfficeRegional OfficeAmeri

17, rue Louise Michel 92300 Levallois-Perret France

T: +33 1 46 39 75 00 F: +33 1 46 39 75 01 info@ufi.org Suite 4114, Hong Kong Plaza 188 Connaught Road West Hong Kong, China

T: +852 2525 6129 F: +852 2525 6171 asia@ufi.org UFI Central & South America Regional Office

Corferias, Cra 37 # 24-67 Auditorium Second Floor Bogota, Colombia

T: +57 321 3760 666 latam@ufi.org

iwc China

Shenzhen

China

Fuhua 3 Road

Futian District

UFI Middle East & Africa Regional Office

Info Salons Middle East Office Sheikh Zayed Rd City Tower 2, Office 2001A PO Box 58580 Dubai United Arab Emirates

T: +971 (0)4 331 7180 mea@ufi.org UFI North America Regional Office

9 West Street Warwick, New York USA

T: +1 (845) 545-0653 NorthAmerica@ufi.org web www.ufi.org

blog www.blog.ufi.org

O @UFILive

www.facebook.com/ufilive

🔠 www.UFI.tv

in www.linkedin.com/company/ufi-association



jwc GmbH

Am Roemerturm 1 50667 Koeln Germany

T: +49 (0)221 27 25 89 60 F: +49 (0)221 27 25 89 65 info@jwc.eu.com www.jwc.eu.com

jwc Asia Ltd.

Suite 4114 Hong Kong Plaza 188 Connaught Road West Hong Kong

jwc Southeast Asia

286/5 Thanon Surawong 10500 Bangkok Thailand

jwc Middle East

P.O Box: 295771 Main Olayah Road As Sulimaniyah Riyadh 11351 Saudi-Arabia

www.linkedin.com/company/jwc-gmbh

